### Satish Pradhan Dnyanasadhana College, Thane

#### **Department of Chemistry**

#### **Descriptive Report of the Program**

'INTRODUCTION AND APPLICATION OF ANALYTICAL INSTRUMENTS'

The Department of Chemistry organized an online certificate course titled 'INTRODUCTION AND APPLICATION OF ANALYTICAL INSTRUMENTS' under the guidance of our H. O. D. Dr.Shivani Banerjee and course co-ordinator Dr.Kalpana Rathod.

The certificate course was conducted on MS Teams from 9<sup>th</sup> December 2021 to 20<sup>th</sup> December 2021. The duration of the course was 30hr. 97 students registered for the course. Inauguration of Certificate Course began with Dnyanasadhana Geet. Chief resource person for the certificate course Dr. G. R. Bhagure who delivered a talk on Analytical instrumentation and its day-to-day applications.

The course was designed with the four-quadrant Approach, the Components which are e- Tutorial, e-Content, Discussion and Assessments. The course was divided into Ten modules of Three Hours each, Inclusive of the assignment and objective type Assessment at the end of the Module.

Departmental faculties, Dr. Shivani Banerjee, Dr. Kalpana Rathod, Dr. Ganesh Bhagure, Dr. Sonali Kokane, Dr. Bhushan Langi, Ms. Farahat Khan, Mr. Aditya Khanna Mr. Sattu Chavan were the resource persons for the various modules of the certificate course. All the resource persons gave us a new insight on the different instrumentation and its application. Many Instrumentation and applications like G.C-MS And HPLC, Flame photometry, pH metry, Colorimetry, Conductometry, Mass Spectrometry were included in the curriculum. Computers and chemistry blending was also a part of the discussion.

A multiple-choice questions-based test was conducted at the end so that students can evaluate themselves. Feedback link was shared to students which gave us an insight to update and to overcome our shortcomings and head towards betterment for our next course. Indeed, the course was very participative, innovative, informative, useful and we sincerely hope that the course has motivated many participants to seek and learn instrumentation and applications of various instruments and help them to enrich their CV amongst their fellow counterparts.

#### **Acknowledgement**

Department of Chemistry is very grateful to our honorable President Satish Pradhan, Secretary Shri Kamlesh Pradhan, Joint Secretary Mrs. Manasi Pradhan, Treasurer Shri Satish Seth, Incharge Principal Dr. Hemant Chitte, Vice Principals and departmental colleagues.

Department of Chemistry

### Satish Pradhan Dnyanasadhana College, Thane

(Arts, Science and Commerce)

#### Department of Botany Certificate Course on "Aesthetic Horticulture & EntrepreneurshipDevelopment"

Satish Pradhan Dnyanasadhana College, Thane

(Arts, Science and Commerce) Formerly known as Dnyanasadhana College



02.02.2022

#### Notice

#### **Department of Botany**

The Department of Botany is conducing a certificate course in "Aesthetic Horticulture & Entrepreneurship Development" from 15<sup>th</sup> February 2022 to 23<sup>rd</sup> February 2022. The total course will be of 30 hours duration and will include following modules:

| Event<br>number | Event name                                  |  |  |  |  |  |  |  |  |  |  |
|-----------------|---|--|--|--|--|--|--|--|--|--|--|
| 1               | Hydroponics & Aquaponics                    |  |  |  |  |  |  |  |  |  |  |
| 2               | Dry Flower Creation                         |  |  |  |  |  |  |  |  |  |  |
| 3               | Vermicomposting                             |  |  |  |  |  |  |  |  |  |  |
| 4               | Vegetable, Fruit carving & salad decoration |  |  |  |  |  |  |  |  |  |  |
| 5               | Microgreens- Window farming & Kitchen Herbs |  |  |  |  |  |  |  |  |  |  |
| 6               | Bonsai & Organic farming                    |  |  |  |  |  |  |  |  |  |  |

#### Note\*

- 1. Certificates will be issued only after completion of all the modules and 30 hours.
- At the end of the course students will be evaluated and certificate will be awarded thereafter.

All interested students can register by clicking on registration link <u>https://bit.ly/3i5Huoh</u>. before 16<sup>th</sup> February 2022.

#### **EVENT 1- HYDROPONICS & AQUAPONICS**

Event time: 5:00 pm-07.10 pm

Mode: Online

Platform : MS Teams

Link of the event: <a href="https://bit.ly/3uPzH5D">https://bit.ly/3uPzH5D</a>

Date: 15/02/2022

Feedback link: https://forms.gle/vV4pN17cuQUrFnFGA

#### No. Of participants- 73 Students

**Resource person** – Dr. Sanchita Chaudhari Assistant Professor Head, Department of Green Management, Ramnarain Ruia Autonomous College.

#### **Description of Event-**

4.45 pm : Login by Participants

5.00 pm : Login by the resource person 5.05 pm-5.11 pm: Dnyanasadhana Geet

5.11 pm-5.13 pm : Welcome Speech by Dr. Mandakini Ingle Maam

5.13 pm-5.15 pm : Inaugral address by I/c Principal Bhushan Langi Sir

5.15 pm-5.18 pm : Words of Motivation by Shri Kamlesh Pradhan Sir

5.18 pm-5.20 pm : Few words by Dr. Smita Jadhav, Board Member of studies
5.20 pm-5.24 pm : Introduction of Course by Dr. Sarita Hajirnis, HOD, Dept Of Botany
5.24 pm-5.27 pm : Introduction Of resource person by Ms. Sneha Shinde

#### 5.27 pm-6.38 pm : SESSION 1- Commencement of Event

- Introduction of Hydroponics
- Types of Hydroponics system
- Setup
- Nutrient media
- Sowing & growing of plants
- Care & Maintenance

6.38 pm-6.48 pm : SESSION 2- <u>Demonstration</u> 6.48 pm-7.10 pm : Question and Answer session 7.10-7.15 am : Vote of Thanks by Ms. Sneha Shinde 7.15-7.20 am : Closure of the session feedback link was shared with the students Event 2: report-"The magic of dry flower creation"

"The magic of dry flower creation" Organised by Department of Botany on 16th February 2022

Department of Botany organized a webinar on

**Event 2: "The magic of dry flower creation" Certificate Course- Aesthetic horticulture and Entrepreneurship development** 

Event no.2-"The magic of dry flower creation"

was held on 16th February 2022

Time-5.00-7.00pm

#### Platform-MS teams(Online mode)

Respected **Dr. Sanchita Choudhary** -Head of the Department of Green House management, Ramnarain Ruia autonomous College, Matunga, Mumbai was a resource person.

Webinar begin at 5:00 p.m. in the presence of all the members of Science Botany department and participants of certificate course

Dr.Amita Chandanshive, faculty of Botany Department& Event coordinator gave a brief introduction of resource persons .

Dr. Sarita Hajirnis, Head of the Department-Botany and convenor of certificate course & Dr.Mandakini Ingale, faculty & Certificate course coordinator welcomed the guest and participants.

The webinar witnessed and active participation from undergraduate and postgraduate students and faculty members of Botany Department

A total of **39 participants registered** for the Certificate Course.

All 39 registered participants and faculty joined the webinar virtually.

The annexure provides and overview of the "-"The magic of dry flower creation"

The webinar was structured in a PPT with visual impact. The glimpses and dry flower creation explained to the participants by the resource person.

Webinar started with an introduction of dry flower, leaves. foliage creation. Madam highlighted on various factors like Dessicatant method of drying the flowers, Skeletonising, Storage of dry flowers, Value addition, some application aspects like, Rose water preparation, Pot pourries, Wreath decoration method, with the use of resin various gift items preparation eg, folders, Keychains, Paper weight, tags, bookmarks, also madam has enlighten students aboutvarious careers in Horticulture, gardening, landscaping, terrarium, kitchen gardening, vertical gardening etc.

It was a very informative session in which everyone imbibed knowledge about the dry flower creation, storage and preservation.

Students participated in the session with an intensive question answers session which washandled by Dr.Mandakini Ingle.

Many attendees sent their questions in the chat box during the session.

Miss Anuja Chinkate(Msc student) proposed the vote of thanks.

Finally, we collected feedback from the participants and E- certificates were provided to them at the end of completion of the entire certificate course.

Organizing committee members:

Dr. Sarita Hajirnis (Head, department of Botany,Convenor) Dr.Mandakini Ingle (Course convenor) Dr.Amita Chandanshive(Event Coordinator) Ms.Priyanka Shukla Ms.Shraddha Patil Dr.Asawari Tak Ms.Sneha Shinde(Zoology) Ms.Shakti Jha

#### **EVENT 3- VERMICOMPOSTING**

#### **18/02/2022 Event time:** 9.30 am-11.30 am

Mode: Online

Platform : MS Teams

Link of the event: <a href="https://bit.ly/3rVlrq4">https://bit.ly/3rVlrq4</a>

Feedback link: https://forms.gle/Ca3ZU39vGhdtdkPz7

No. Of participants- 39

Resource person – Mr. Pratik Kalambate Entrepreneur Ratnagiri,Maharashtra

#### **Description of Event-**

9.15 am : Login by Participants

9.20 am : Login by resource person9.25 am-9.30 am: Welcome of guest by Dr. Sarita Hajirnis, HOD, Dept Of Botany

9.30 am-9.35 am : Introduction of Course by Dr. Sarita Hajirnis, HOD, Dept Of Botany

9.35 am-9.40 am : Introduction Of resource person by Ms. Shraddha Patil

#### 9.40 am-10.30 am : SESSION 1- Commencement of Event

- Theory of vermicompost
- Species used
- Costing
- Profit ratio
- Applications

10.30 am-11.00 am : SESSION 2- Demonstration

- Preparation of Pit
- Material used
- Other requirement
- Maintenance
- Product outcome

11.00 am-11.20 am : Question and Answer session
11.20-11.25 am : Vote of Thanks by student volunteer Ms. Samira Patil
11.25-11.30 am :Closure of the session feedback link was shared with the students

| EVENT 4:                 | Vegetable and fruit carving                               |
|--------------------------|---|
| Date:                    | 22/02/2022  |
| Time:                    | 11.00am to 5.30pm   |
| Link (online mode)       | : Offline mode, at P. Savlaram Sabhagrugh, Satish Pradhan |
| Dnyanasadhana coll       | ege, Thane  |
| Feedback link :          | https://forms.gle/fzC2BTo5v5MgwMmS7                       |
| <b>Resource person :</b> | Mrs. Madhuri Vaidya                                       |
| No. Of participants      | : 27  |

Department of botany organized a certificate course on AESTHETIC HORTICULTURE & ENTREPRENEURSHIP DEVELOPMENT. The event number four was based on Vegetable and fruit carving. On this occasion, Mrs. Madhuri Viadya was invited as a resource person, owner of flavors splash you tube channel. She beautifully explained the art of fruit and vegetable carving. The event was hosted by Dr. Aasawari Tak-Shenwai. The invited guest was welcomed and introduced by Dr. Sarita Hajirnis, Head of Department, Botany. Mrs. Madhuri madam gave wonderful demonstration on vegetable and fruit carving. Students were instructed to bring some essential fruit and vegetables like Tomato 2 nos, one carrot, one radish, one cucumber, knife, plate, one bowl and chopping board from home All students were grouped in 5 numbers. After the demonstration students performed accordingly. At the end of event a beautiful Chrysynthemum plant was given to rs. Madhuri Vaidya Madam as a token of love and respect from Dept. of botany. Prizes were given to the best performers. A vote of thanks was proposed by, Ms. Priyanka Shukla.

Mrs. Madhuri Madam explained importance of serving food attractively which is a skill that has been utilized in hotel industry. Any special meal, be it a wedding dinner, conference lunch or birthday party can be made attractive with an artistically carved vegetable and fruit display. She also demonstrated the art of carving on vegetables and fruits. She also explained therole of garnishes and centerpiece. This art would enhance their skills in this fied. Feedback link was provided on what app for the participants. Winners details:

First prize group no. 5

- 1. Divva Adke
- 2. Sakshi Gaikwad
- 3. Pushpa kewat
- 4. Mrudula Kadam
- 5. Omkar Chaudhary
- 6. Akash Vishwakarma

Second prize : group no.2

- 1. Anuja D. Chinkate
- 2. Priyanka Bharat Pradhan
- 3. Kanchan S. Rithe

Third prize Group no. 2

- 1. Chaitali patil
- 2. Pushpanjali Das
- 3. Shreya kewat
- 4. Ambika Sahu
- 5. Samira Patil

### Report of the event on "Microgreens" under the course entitled "Aesthetic Horticulture and Entrepreneurship Development"

| Event Number:           | 05   |  |  |  |  |  |
|-------------------------|--|--|--|--|--|--|
| Title:                  | Microgreens (Window farming and Kitchen herbs) |  |  |  |  |  |
| Date:                   | 23 <sup>rd</sup> February 2022                 |  |  |  |  |  |
| Time:                   | 5:00 PM – 7:00 PM                              |  |  |  |  |  |
| Mode:                   | Online   |  |  |  |  |  |
| Link:                   | https://bit.ly/3HYRong                         |  |  |  |  |  |
| Feedback link:          | https://forms.gle/jr1SR6ubNcecauMbA            |  |  |  |  |  |
| Resource person:        | Mr. Husain Bharmal, Director, Farm Studio      |  |  |  |  |  |
| Number of Participants: | 29 Students, 7 Staff members                   |  |  |  |  |  |

### Summary of the Event on "Microgreens"

Event on "Microgreens" was held on 23<sup>rd</sup> February 2022. Event started at 5:00 PM and successfully completed at 7:00 PM.

Session I:Theoretical knowledge and monetary valueSession II:Hands-on training

Event started at sharp 5:00 PM. Ms. Shakti Jha (Assistant Professor, Department of Botany) welcomed all the attendees after that Dr. Sarita Hajirnis, Head, Department of Botany and Convenor of the Course gave a brief introduction about course and its benefit for the students. In first session, theoretical concepts of growing microgreens were explained by the resource person. Students were announced to order microgreens kit 10 days before event.

#### Session I:

- How to grow microgreens
- How do we consume microgreens?
- Benefits of microgreens
- How plants grows?
- Harvest stage of microgreen
- What exactly are microgreens?
- What quantity of microgreens should be consumed?
- Nutrient assessment results of microgreens, MEGA nutrients and Microgreen seeds available in pantry
- Types of containers used to grow microgreens and Medium to grow microgreens
- Where to keep microgreens/Light requirements and Commercial set up for microgreens
- Home set up for microgreens
- Steps by step procedure to grow microgreens and Storage of microgreens
- Recipes showing microgreens as a main ingredient and Not all seeds will make a good microgreen

- Economics

#### Session II:

- Hands on training to grow microgreens (2 methods one in plate another in kit)
- Watering
- Care
- Harvesting
- Commercial growing

Questions were asked by students directly to the resource person and all their doubts got cleared. Ms. Pushpanjali Das (M.Sc. Botany Part II) student proposed vote of Thanks for the event and event ended at 7:00 PM.

#### Event outcome:

As microgreens are the profitable crops which can be grown and sold from home. Because of low Startup cost, fast turnaround time, year-round growing, high nutrient, high value, less space requirement students can educate generate employment and can become self-employed.

- 1. Students learned a new technique
- 2. Nutritional value of microgreens
- 3. Economic value of microgreens
- 4. Commercial growing of microgreens
- 5. Business plan

Event 6 :Art of Bonsai visitDate:22/02/2022Time:7.00am to 8.30pmsLink (online mode) :Offline mode, at Usha kal Farm, Vrundavan society, Kalote,Khopoli,Maharastra

| Feedback link :          | https://forms.gle/97v3GvUKUvKbvF1W7 |  |  |  |  |  |  |
|--------------------------|-------------------------------------|--|--|--|--|--|--|
| <b>Resource person :</b> | Mrs. Sucheta Avadhani               |  |  |  |  |  |  |
| No. Of participants :    | 30                                  |  |  |  |  |  |  |

Department of botany organized a certificate course on AESTHETIC HORTICULTURE & ENTREPRENEURSHIP DEVELOPMENT. The event number six was based on art of Bonsai. Bonsai is the art of growing certain trees and shrubs, of many varieties, in small, shallow containers. It is through careful and precise training and pruning, that the plant is slowly shaped and manipulated to give the appearance of an older, mature tree. A bonsai farm visit was organized to get hands-on training to students at Usha kal Farm, Vrundavan society, Kalote. All students were gathered at college premises at 7.00am in the early morning. Accommodation to the farm was done by a private bus service Students were instructed to bring lunch boxes, water bottles, cap, sanitizers, extra mask from home. Mrs. Sucheta Avadhani was a resource person for the art of Bonsai event. This event was hosted faculty of department of botany Dr. Aasawari Tak-Shenwai. The resource person was welcomed by the head of the department, botany by Dr. Sarita Hajirnis with a bouquet of flowers. After that resource person was introduced to all the participants by the head of dept. Dr. Sarita Hajirnis Madam. Mrs. Sucheta madam gave a wonderful demonstration on bonsai tree plantation and techniques. After the demonstration students performed accordingly. At the end of the event a Suchta madam asked some basic questions to all participants and the winner was awarded with beautiful bonsai trees. At the end of event a beautiful Kalncho plant was given to respected Mrs.Sucheta Avadhani madam as a token of love and respect from Dept. of botany. A vote of thanks was proposed by one of student from third year B.Sc. of botany, Ms. Renuka Bhirangi.

Mrs. Sucheta Madam explained the importance of Bonsai plants help in maintaining a good health. It helps to cure coughs, fatigue, sore throats, and tiredness. She also demonstrated the art of Bonsai culture and organic farming with preparation of compost required nutritional supplements. Mrs. Sucheta Madam showed how to grow bonsai tree fromage 1 yr to 50 years. She elaborate various tools and techniques to shape Bonsai trees and small plants. She also explained the role of bonsai has some psychological benefits and they will help you to remove your mental stress. All the participants enjoyed the event and did active participation in the same. This art would enhance their skills in this field to become an entrepreneur. Feedback link was provided on what app for the participants.

#### **EVALUATION**

Google form link- https://forms.gle/1ESP26TuYVvpMafR7

**Date of exam-** 13/03/2022

#### **Time of exam-** 8.00 pm-8.15 pm

On the completion of Certificate Course In Aesthetic Horticulture & Entrepreneurship Development, Department of Botany conducted an online evaluation test based on the 6 modulescovered in the course. Overall, the number of students enrolled were 28.

The test was conducted via google form. The question paper included 30 multiple choice questions each carrying 1 mark which accounted for a total 30 marks paper. The students had to select one correct alternative out of the 4 given alternatives. Time allotted for the test was 15 minutes.

All the students who registered for the certificate course appeared for the exam. And passed with an average score between 20-25 marks.

Students will be provided with certificates on completion



(Arts, Science and Commerce) Re-accredited "B+" Grade (3rd cycle, CGPA 2.69) by NAAC

# CERTIFICATE COURSES CONDUCTED 2021-22

#### <u>Department of English</u> <u>Online Certificate Course in "English for Hospitality and Tourism Industry"</u>

An online Certificate Course in "English for Hospitality and Tourism Industry" was conducted in coordination with the Sahyog Institute of Management Studies in February 2022. Twenty Four students benefited from the course. The Syllabus of the Course was approved by Prof Somnath Deshmukhiya who is a member of the Syllabus Sub-Committee for a similar course under BoS University of Mumbai. The duration of the course was 30 hours consisting of theory and practical sessions. The examination for the same was conducted online and the students awarded Certificates. Overall, the number of students enrolled were 79.

#### The inaugural lecture link:

https://dnyanasadhana-my.sharepoint.com/personal/runas\_dnyanasadhanacollege\_org/\_layouts/ 15/onedrive.aspx?id=%2Fpersonal%2Frunas%5Fdnyanasadhanacollege%5Forg%2FDocument s%2FRecordings%2FCertificate%20Course%20in%20English%20for%20Hospitality%20and %20Tourism%2D20220209%5F155535%2DMeeting%20Recording%2Emp4&parent=%2Fper sonal%2Frunas%5Fdnyanasadhanacollege%5Forg%2FDocuments%2FRecordings

The course module is as follows:

#### COMMUNICATION SKILLS FOR HOSPITALITY AND TOURISM INDUSTRY Total Hours - 30

#### Module Aim

"To familiarize & upskill next generation Hospitality Professionals with new age Communication Skills for ensuring consistent success in the chosen domain"

#### **Module Objectives**

- To build in learners the capacity and confidence to interpret, grasp, and examine a variety of oral and written materials that they come across on a daily basis

- To improve overall comprehension, listening and reading abilities in the learner

- To imbibe & successfully create a balance in Technical Skills & Soft Skills as a part of personality.

#### **MODULE CONTENTS**

#### UNIT 1 (3 Hours)

#### **Champion Communicator Essentials**

- Why Communication is a direct Link between studies, dreams and success

- Also Ran v/s Skilled Graduate

- Wall of Communication

UNIT 2 (3 Hours)

#### **Grammatical Impressions**

- Sentence Construction
- Sentences Correction
- Paragraph Creation

UNIT 3 (3 Hours)

#### **Contemporary Communication**

- Effective use of Social Media as a Tool to gain knowledge
- Managing Social Media profiles for tapping Dream Job in hospitality
- Non-Verbal Communication cues via Social Media
- Use of SM for building sustainable networks & relations with stakeholders

UNIT 4 (3 Hours)

#### **Digi Age Correspondence Skills in Hospitality**

- Drafting influential Emails
- Creating Winning Resumes
- Effective Listening (Tips & Tricks)

UNIT 5 (3 Hours)

#### **Word Power for success**

- Dictionary Skills
- Vocabulary Building for successful professional life
- Essential trade Jargons
- Phrasal Vocabulary for Formal Communication

UNIT 6 (3 Hours)

#### **Champion Writing**

- Effective Answer writing in exams
- Writing Effective Job Applications
- Writing effective Assignments
- Ready Reckoner Formats

#### <u>UNIT 7</u> (3 Hours)

#### **Must have Skills for Hospitality Professionals**

- Presentation Skills

- Critical Thinking
- Body Language & Etiquettes
- Rapid Reading Skills

#### <u>UNIT 8</u> (3 Hours)

#### **Grooming**

- Physical Appearance
- Etiquettes for Viva-Voce, Interviews and Seminars
- Commonly asked Questions in Hospitality Industry

UNIT 9 (3 Hours)

#### **Scripting for Services**


- Introduction to Scripted Service Encounters / Moments of Truth
- Scripting for Front Office
- Scripting for F&B Personnel
- Scripting for Events

#### UNIT 10 (3 Hours) PRACTICAL


- Winning in a Group Discussion
- Presenting Self
- Creation of Communication drafts for a Dummy Event
- Creation of Communication drafts for Internal & External Communication



**Inaugural lecture** 



**Brochure of the Certificate Course** 



**Course Attendance** 

#### **Department of Banking and Finance** Add on Cum Certificate Course on Cracking the Personal Finance Code

The Department of Accounting and Finance in association with the Financial Planning Academy organized an Add on Cum Certificate Course on Cracking the Personal Finance Code for SYBAF & TYBAF students. The topics were related to Financial Markets, Investment Options, Equity, Mutual Funds, Financial Planning, Time Value of Money, Derivatives and helped the students to become aware about finance in the 30 hours course.

Overall, the number of students enrolled were 137. The students participated in this course on Zoom platform. The course was conducted with the help of interactive sessions, online polls on Zoom and various assignments given on a daily basis. Students were also asked to prepare a summary of a financial novel.

The FPA teachers who conducted the course were Pooja Katariya, Mansi Khakharia and Jeetendar Peswani. The course was organized with the help of HOD (BAF) Dr. Shraddha Bhome ma'am, Asst. Prof. Siddhi Patil, and student coordinator Shubham Gothankar assisted in preparing the brochure of the course.

All the participants were provided with e-certificates.



#### <u>Department of Computer Science/Information Technology</u> <u>Add-On Course Report on Static & Dynamic Web Development in Various</u> <u>Technologies</u>

The Department of Computer Science and Information Technology of Satish Pradhan Dnyanasadhana College, Thane had conducted a one month Add-on Course for students on "Static & Dynamic Web Development in Various Technologies" from 30<sup>th</sup> August 2021 to 18<sup>th</sup> Sept 2021 by Asst. Prof. Dnyaneshwar Deore ,Asst.Prof. Kavita Chouk and Asst.Prof Pragati Ubale -IT/CS Department

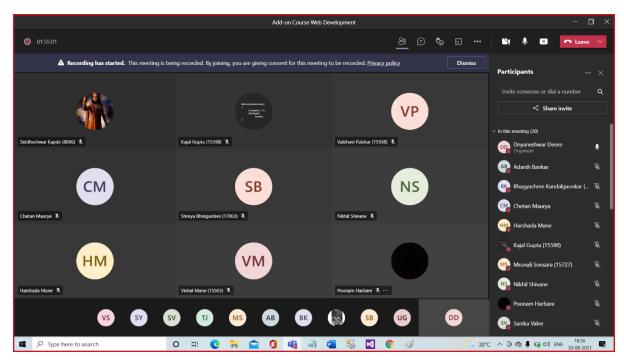
The objective of this course was "Students should be able to create Professional Dynamic Web Application". Overall, the number of students enrolled were 71 and a total 20 students were enrolled in the online exam and a total 20 students got Certificate of this Course.

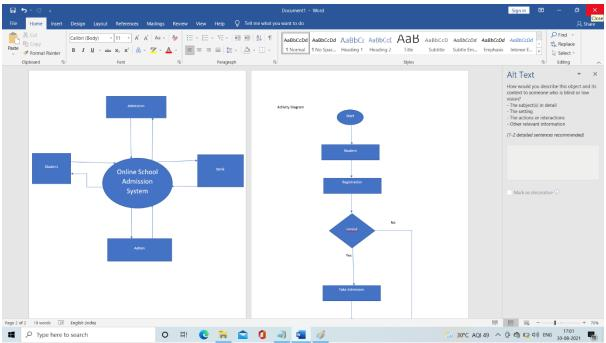
The Programme was held with the motive to provide students with an understanding of Static & Dynamic Web Development in the current market scenario which are prevalent in the field of Advanced Web Development, with a view to build successful careers.

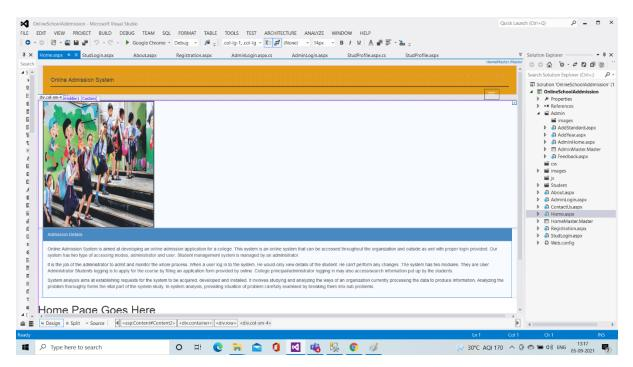
The Course Coordinator, Asst. Prof. Dnyaneshwar Deore ,Asst.Prof. Kavita Chouk and Asst.Prof Pragati Ubale provided us a unique perspective on the Website Design and Development field and its future job opportunities in Static & Dynamic Website Development.

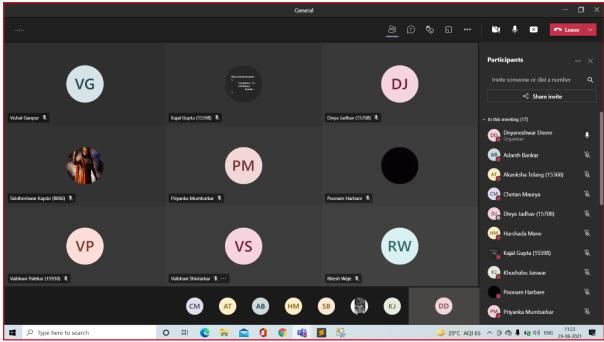
After attending such a useful, knowledgeable Add-On Course now our students are ready to make different Web Applications.

Following some glimpses of during session



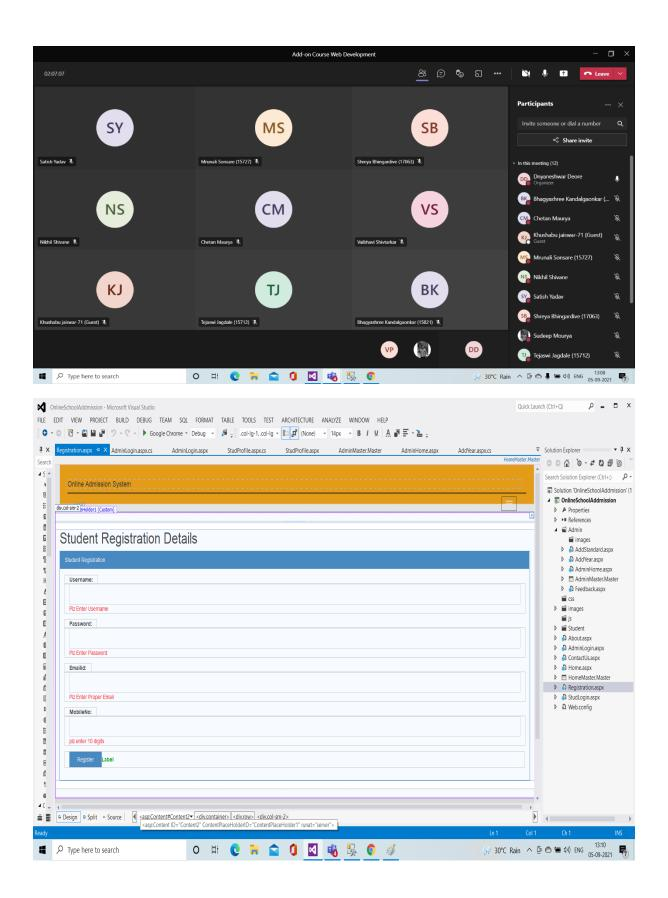






| ConlineSchoolAddmission - Microsoft Visual Studio         FILE       EDIT       VIEW       PROJECT       BUILD       DEBUG       TEAM       SC         Image: Image   |   |                                   |                     |                  |                    | Quick Launch (    | Ctrl+Q) , <b>P = 🗆 X</b>  |
|---|---|-----------------------------------|---------------------|------------------|--------------------|-------------------|---|
| # x     Studicojnasper     * < Aboutaspor   | x AdminLogin.aspx.cs                                      | s AdminLogin.aspx                 | StudProfile.aspx.cs | StudProfile.aspx | AdminMaster.Master | HomeMaster:Master | $\label{eq:approximate} \begin{array}{c c c c c } & & & & & & & & \\ \hline & & & & & & \\ \hline & & & &$  |
| Footor Book  Foot |   | ow} <div.col-sm-2></div.col-sm-2> | - <b></b> ©         | Â                |                    | .n 1 Col 1        | Ch-1 INS<br>5 m (+)) ENG 05-09-2021 ₽7<br>0 - 0 ×<br>13-16<br>7<br>13-16<br>7<br>13-16<br>7<br>13-16<br>7<br>13-16<br>7<br>13-16<br>7<br>13-16<br>7<br>13-16<br>7<br>13-16<br>13-16<br>7<br>13-16<br>13-16<br>13-16<br>13-16<br>13-16<br>13-16<br>13-16<br>13-16<br>13-16<br>13-16<br>13-16<br>13-16<br>13-16<br>13-16<br>13-16<br>13-16<br>13-16<br>13-16<br>13-16<br>13-16<br>13-16<br>13-16<br>13-16<br>13-16<br>13-16<br>13-16<br>13-16<br>13-16<br>13-16<br>13-16<br>13-16<br>13-16<br>13-16<br>13-16<br>13-16<br>13-16<br>13-16<br>13-16<br>13-16<br>13-16<br>13-16<br>13-16<br>13-16<br>13-16<br>13-16<br>13-16<br>13-16<br>13-16<br>13-16<br>13-16<br>13-16<br>13-16<br>13-16<br>13-16<br>13-16<br>13-16<br>13-16<br>13-16<br>13-16<br>13-16<br>13-16<br>13-16<br>13-16<br>13-16<br>13-16<br>13-16<br>13-16<br>13-16<br>13-16<br>13-16<br>13-16<br>13-16<br>13-16<br>13-16<br>13-16<br>13-16<br>13-16<br>13-16<br>13-16<br>13-16<br>13-16<br>13-16<br>13-16<br>13-16<br>13-16<br>13-16<br>13-16<br>13-16<br>13-16<br>13-16<br>13-16<br>13-16<br>13-16<br>13-16<br>13-16<br>13-16<br>13-16<br>13-16<br>13-16<br>13-16<br>13-16<br>13-16<br>13-16<br>13-16<br>13-16<br>13-16<br>13-16<br>13-16<br>13-16<br>13-16<br>13-16<br>13-16<br>13-16<br>13-16<br>13-16<br>13-16<br>13-16<br>13-16<br>13-16<br>13-16<br>13-16<br>13-16<br>13-16<br>13-16<br>13-16<br>13-16<br>13-16<br>13-16<br>13-16<br>13-16<br>13-16<br>13-16<br>13-16<br>13-16<br>13-16<br>13-16<br>13-16<br>13-16<br>13-16<br>13-16<br>13-16<br>13-16<br>13-16<br>13-16<br>13-16<br>13-16<br>13-16<br>13-16<br>13-16<br>13-16<br>13-16<br>13-16<br>13-16<br>13-16<br>13-16<br>13-16<br>13-16<br>13-16<br>13-16<br>13-16<br>13-16<br>13-16<br>13-16<br>13-16<br>13-16<br>13-16<br>13-16<br>13-16<br>13-16<br>13-16<br>13-16<br>13-16<br>13-16<br>13-16<br>13-16<br>13-16<br>13-16<br>13-16<br>13-16<br>13-16<br>13-16<br>13-16<br>13-16<br>13-16<br>13-16<br>13-16<br>13-16<br>13-16<br>13-16<br>13-16<br>13-16<br>13-16<br>13-16<br>13-16<br>13-16<br>13-16<br>13-16<br>13-16<br>13-16<br>13-16<br>13-16<br>13-16<br>13-16<br>13-16<br>13-16<br>13-16<br>13-16<br>13-16<br>13-16<br>13-16<br>13-16<br>13-16<br>13-16<br>13-16<br>13-16<br>13-16<br>13-16<br>13-16<br>13-16<br>13-16<br>13-16<br>13-16<br>13-16<br>13-16<br>13-16<br>13-16<br>13-16<br>13-16<br>13-16<br>13-16<br>13-16<br>13-16<br>13-16<br>13-16<br>13-16<br>13-16<br>13-16<br>13-16<br>13-16<br>13-16<br>13-16<br>13-16<br>13-16<br>13-16<br>13-16<br>13-16<br>13-16<br>13-16<br>13-16<br>13-16<br>13-16<br>13-16<br>13-16<br>13-16<br>13-16<br>13-16<br>13-16<br>13-16<br>13-16<br>13-16<br>13-16<br>13-16<br>13-16<br>13-16<br>13-16<br>13-16<br>13-16<br>13-16<br>13-16<br>13-16<br>13-16<br>13-1 |
| Welcome:Label   | Home Standard<br>Add Academic Year F<br>Academic<br>Year: | Year Feedback                     |                     |                  |                    | + <b>D</b> Logout |   |
|   | yearid  | Submit Academic Year Ac           | dded Successfully   |                  |                    |                   |   |

|  | $\mathcal P$ Type here to search | 0 | Ħ | C | • |  | 0 | M | 40 |  | 0 | 1 | 💭 30°C Rain \land 📴 🔿 🔚 4%) ENG 13.09<br>05-09-2021 🌄 |
|--|----------------------------------|---|---|---|---|--|---|---|----|--|---|---|---|
|--|----------------------------------|---|---|---|---|--|---|---|----|--|---|---|---|







#### <u>Competitive Exam Cell</u> <u>How to Crack Competitive Examination</u>

Competitive exam Cell 2021-22 has conducted an Advance Course - an initiative for TY students of all categories from 07/03/2022 to 12/03 /2022 daily at 4.30pm to 7.00 pm online through Zoom Meeting.

Mr. Niketan Tawre sir was invited as speaker for the programme. The programe was successfully completed in association with Britwayz Academy.

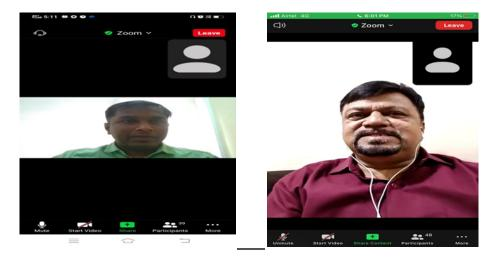
Mr. Niketan Tawre sir and his expert team had guided the students on various topics like Logic, Maths, group Discussion, personal Interview and aptitude Test.

Total 48 students have register for the programme and attended the programme.

There was nice interaction in question and answer session by unique questions from the students.

Thanks to Hon. Secretary Shri. Kamlesh sir , Joint Secretary Mrs. Manasi mam , Principal Dr. Chitte sir for guidance and valuable presence in programme . Thanks to Shri. Niketan Tawre sir and Brihtwayz Academy for encouraging all students and providing the knowledge

Photos of the session:



#### Link of Recording

https://us02web.zoom.us/j/87826495873?pwd=QkJHb1ZGM0FoRUNpc0t1L0s2L 1pldz09 Competitive exam Cell 2021-22 has conducted an orientatition programme - an initiative for TY students of all categories from 13/10/2021 to 03/11/2021 daily at 4.00pm to 5.30 pm online through Zoom Meeting.

Mr. Niketan Tawde sir was invited as speaker for the programme. The programe was successfully completed in association with Britwayz Academy.

Mr. Niketan Tawde sir has guided the students on various topics like Logic, Maths, group Discussion, personal Interview and aptitude Test.

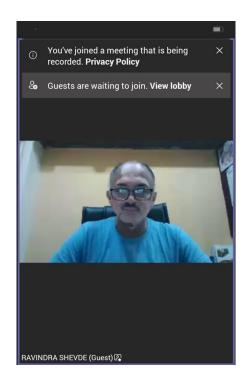
Total 119 students have register for the programme and attended the programme.

There was nice interaction in question and answer session by unique questions from the students.

Thanks to Hon. Secretary Shri. Kamlesh sir, Joint Secretary Mrs. Manasi mam, Principal Dr. Chitte sir for guidance and valuable presence in programme. Thanks to Shri. Niketan Tawde sir and Brihtwayz Academy for encouraging all students and providing the knowledge

Photos of the session:





Regards

Asst. Prof. Pravin Keshav Tiwad

Coordinator

Competitive examination guidance committee



Dr. Bhushan Langi I/c Principal

Satish Pradhan Dnyanasadhana College

# Satish Pradhan Dnyanasadhana College, Thane **Certificate Course Committee**

### **Descriptive Report of the Program**

'Add on Course on Tally Prime with GST'

The Certificate Course and Add On Course Committee organized an hybrid certificate course titled 'TALLY PRIME WITH GST' in association with PLUS INSTITUTE.

The certificate course was conducted on Zoom Platform and in the PLUS Institute from 1st December 2021 to 4<sup>h</sup> February 2022. The duration of the course was 30hr. 134 students registered for the course. 125 students successfully completed the course.

The course was divided into different modules covering all aspects of Advanced Tally.

A multiple-choice questions-based test was conducted at the end so that students can evaluate themselves. Feedback link was shared to students which gave us an insight to update and to overcome our shortcomings and head towards betterment for our next course.

Guende celliptate course conversor



## Satish Pradhan Dnyanasadhana College, Thane **Certificate Course Committee Descriptive Report of the Program**

'ADD ON COURSE ON BANKING PO EXAM'

The Certificate Course and Add On Course Committee organized an ONLINE certificate course titled 'BANKING PO EXAM' in association with PLUS INSTITUTE.

The certificate course was conducted on Zoom Platform and in the PLUS Institute from 1st December 2021 to 4<sup>h</sup> February 2022. The duration of the course was 30hr. 114 students registered for the course. 105 students completed the course successfully.

The course was divided into different modules covering all aspects of Advanced Tally.

A multiple-choice questions-based test was conducted at the end so that students can evaluate themselves. Feedback link was shared to students which gave us an insight to update and to overcome our shortcomings and head towards betterment for our next course.



(fourth Calipicate course conneror